



# infinity

COLORED BODY PORCELAIN TILE - Rectified Monocaliber

PHYSICAL PROPERTIES	TEST ASTM	NORTH AMERICAN STANDARD A137.1*	RESULTS
Water absorption *	C373	≤ 0.5%	COMPLY WITH ANSI A137.1
DCOF Average dynamic coefficient of friction **	BOT 3000 test	≥ 0.42	≥ 0.42
Resistance to freeze/thaw cycling *	C1026	As reported	RESISTANT
Warpage (edge)	C485	Warpage ± 0.4% or ± 0.05 in	COMPLY WITH ANSI A137.1
Warpage (diagonal)	C485	Warpage ± 0.4% or ± 0.07 in	COMPLY WITH ANSI A137.1
₩edging	C502	$\pm$ 0.25% or $\pm$ 0.03 in	COMPLY WITH ANSI A137.1
Chemical resistance	C650	As reported	UNAFFECTED
Breaking strength	C648	250 lbf or greater	COMPLY WITH ANSI A137.1
Thickness	C499	Range: 0.04 in	COMPLY WITH ANSI A137.1

Average values referred to our production and related to the matt finish of the product.

\*\* As far as values relating to the matt finish of the product and to tests carried out by certified external laboratories whose results are available upon request at Headoffice, we are willing to check the lot you are interested in purchasing.

- Be sure to use tiles belonging to the same caliber.

- Test results are available on request.

- Landmark tiles can be slippery when wet. We recommend to make sure that the surface is always dry.

- The information provided can be subject to change. Please refer to lcusa.com for the latest, most accurate and up-to-date information.





LEARN MORE ABOUT



www.lcusa.com

# PURE SHAPE

**NULANDMARK** 

CERAMICS



infinity

"Stone" is a gathering of porcelain tile collections that are inspired by different natural stones. Amazing surfaces for floors and walls that recall the shades of the natural material enhancing architecture and design with character and intense elegance. The excellent technical characteristics of Landmark porcelain tile guarantees optimal performance in every intended use both residential and commercial.





COUNTER Charme Calacatta Gold - 18"x36" Infinity Absolute - 24"x24"

# intinity

**SIZES** 24"x48" / 24"x24" / 12"x24" / 12"x12"

COLORED BODY PORCELAIN TILE - Rectified Monocaliber





\$20%

Color shading





Color shading V2



Color shading


The color of tiles printed in this catalog may differ from actual tiles. Tile color reproductions in this catalog are representative only. Slight tone and shade variations are inherent in porcelain tiles. Before selecting a color, we recommend that you contact your local representative, who will provide you with a sample piece of the requested tile.

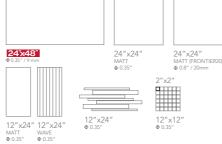
This porcelain tile product is manufactured with a V2 shade variation.Remember that the amount of color as well as the texture of each piece may vary from tile to tile. Inspect the product immediately upon delivery and select tiles from many boxes during installation to minimize and blend any possible color difference.

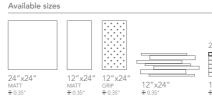


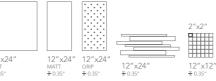
V4

MATT & GRIP FINISH









Available sizes

				2"x2"
24″ x24″ MATT ≭ 0.35″	12″x24″ MATT ★ 0.35″	[••••] 12″x24″ GRIP ≭ 0.35″	12″x24″ ≭ 0.35″	12″x12 ∓0.35″

Color shading

RECOMMENDED USE WARRANTY

SKY

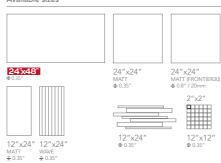
Color shading

ABSOLUTE

# **SIZES** 24"x48" / 24"x24" / 12"x24" / 12"x12"

MATT & GRIP FINISH

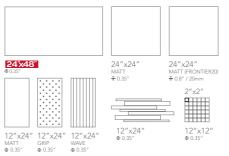
### Available sizes



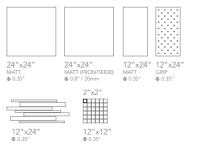
Available sizes

\$10%

**\$10%** 



Available sizes



### INFORMATION

Infinity is recommended for indoor floors, walls, countertops, and outdoor walls in commercial and residential application. The use of Infinity is not recommended for outdoor application or horizontal exterior surfaces. Landmark recommends an offset no greater than 30%, if a staggered pattern is required for tiles of 20" inches or longer. Landmark recommends the use of leveler for a proper installation.

### CARE AND MAINTENANCE

Do not apply any wax or sealer to the product after installation. Regular cleaning is the best way to keep Infinity tiles looking good. Use clean, hot water (add household cleaner for more aggressive cleaning). Rinse thoroughly and dry with a soft cloth to prevent water spots. Please visit lcusa.com. For further information regarding the care and maintenance of Landmark products.

Landmark guarantees that its products will meet or exceed the performance specifications set out in ANSI A137.1-2012 and in the performance specifications section of the Landmark general catalog. For more information, please visit our website at Icusa.com.



12"x12"























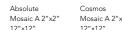


12"x12"









Mosaic A 2"x2" 12"x12"

# DECOR RANGE

### MATT FINISH



Space

12"x12"















12"x24"

## TRIM TILES

# MATT FINISH

	COVE BASE	BULLNOSE
	6"x12"	3"x24"
DESERT	•	•
SPACE	•	•
EARTH	•	•
SKY	•	•
ABSOLUTE	•	•
COSMOS	•	•



- E	_				-
	-			 	-
1	2	″×	24		
- V	VA	VĿ			

# 12"x24"





# MATT FINISH

12"x12" 素0.35"/9mm



Desert Wall B

12"x12"

12"x24"

Sky Wall B

12"x24"

Sky Wave

12"x24"



Desert Wave 12"x24"

Earth

12"x12"

Space Wall B

Absolute Wall B

12"x24"

. 12″x24″

Mosaic A 2"x2" Mosaic A 2"x2" Mosaic A 2"x2" Mosaic A 2"x2"



