



GRACE

TILE PERFORMANCE DATA

COLORED BODY PORCELAIN TILE

PHYSICAL PROPERTIES	TEST ASTM	NORTH AMERICAN STANDARD A137.1*	RESULTS
Water absorption *	C373	≤ 0.5%	COMPLY WITH ANSI A137.1
DCOF Average dynamic coefficient of friction **	BOT 3000 test	≥ 0.42	≥ 0.42
Resistance to freeze/thaw cycling *	C1026	As reported	RESISTANT
Warpage (edge)	C485	Warpage ± 0.4% or ± 0.05 in	COMPLY WITH ANSI A137.1
Warpage (diagonal)	C485	Warpage ± 0.4% or ± 0.07 in	COMPLY WITH ANSI A137.1
↓↓ Wedging	C502	\pm 0.25% or \pm 0.03 in	COMPLY WITH ANSI A137.1
Chemical resistance	C650	As reported	UNAFFECTED
Breaking strength	C648	250 lbf or greater	COMPLY WITH ANSI A137.1
Thickness	C499	Range: 0.04 in	COMPLY WITH ANSI A137.1

Average values referred to our production and related to the matt finish of the product.
** As far as values relating to the matt finish of the product and to tests carried out by certified external laboratories whose results are available upon request at Headoffice, we are willing to check the lot you are interested in purchasing.
Be sure to use tiles belonging to the same caliber.
Test results are available on request.
Landmark tiles can be slippery when wet. We recommend to make sure that the surface is always dry.
The information provided can be subject to change. Please refer to Icusa.com for the latest, most accurate and up-to-date information.

LEARN MORE ABOUT







www.lcusa.com








GRACE

CERAMICS

Grace is an elegant collection that combines tasteful tone-on-tone coloring with the strength of the best porcelain tiles, bringing a restrained elegance to an array of aesthetic and design requirements. The warmth of alabastrino travertine is reflected in tiles delicately traced with different colors, conferring a natural airiness to projects of interior design.





GRACE

SIZES 24"x48" / 12"x24" / 12"x12" / 12"x11"

12"x24" ∓ 0.35"

12"x24"

Available sizes

24"x48"

12″×12″ Mosaic a ₹ 0.35″

24"x48" x 0.35"

12"×12" mosaic a ÷ 0.35"

Available sizes

12"×11" HERRINGBONE ¥ 0.35"

₹ 0.35" / 9 mm

COLORED BODY PORCELAIN TILE

MATT FINISH

PURE WHITE



Color shading



SWEET BEIGE



Available sizes 12″x24″ ∓0.35″ 12"x12" 12"x11" MOSAIC A ¥ 0.35" ¥ 0.35"

12"x11" HERRINGBONE ÷ 0.35"

Color shading

The color of tiles printed in this catalog may differ from actual tiles. Tile color reproductions in this catalog are representative only. Slight tone and shade variations are inherent in porcelain tiles. Before selecting a color, we recommend that you contact your local representative, who will provide you with a sample piece of the requested tile.

This porcelain tile product is manufactured with a V2 shade variation.Remember that the amount of color as well as the texture of each piece may vary from tile to tile. Inspect the product immediately upon delivery and select tiles from many boxes during installation to minimize and blend any possible color difference.



SIZES 24"x48" / 12"x24" / 12"x12" / 12"x11"

MATT FINISH




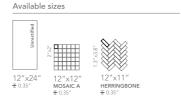


ELEGANT TITANIUM



Color shading V2









Pure White Mosaic A 2″x2″ 12"×12" 12"×12"

Pure White

12"x11"



Precious Ivory Mosaic A 2"x2"

Sweet Beige Mosaic A 2″x2″ 12"×12"



12"x12"





Elegant Titanium Mosaic A 2″x2″ 12"×12"



12"x11"







Precious Ivory Sweet Beige Herringbone 1.3"x3.8" Herringbone 1.3"x3.8" Herringbone 1.3"x3.8" Herringbone 1.3"x3.8" Herringbone 1.3"x3.8" 12"x11"

Gentle Platinum 12"x11"

12"x11"

Elegant Titanium

TRIM TILES

MATT FINISH

INFORMATION

RECOMMENDED USE

Grace is recommended for indoor floors, walls, countertops, and outdoor walls in commercial and residential application. The use of Grace is not recommended for outdoor application or horizontal exterior surfaces. Landmark recommends an offset no greater than 30%, if a staggered pattern is required for tiles of 20" inches or longer. Landmark recommends the use of leveler for a proper installation.

CARE AND MAINTENANCE

Do not apply any wax or sealer to the product after installation. Regular cleaning is the best way to keep Grace tiles looking good. Use clean, hot water (add household cleaner for more aggressive cleaning). Rinse thoroughly and dry with a soft cloth to prevent water spots. Please visit lcusa.com. For further information regarding the care and maintenance of Landmark products.

WARRANTY

Landmark guarantees that its products will meet or exceed the performance specifications set out in ANSI A137.1-2012 and in the performance specifications section of the Landmark general catalog. For more information, please visit our website at lcusa.com.

	COVE BASE	BULLNOSE	
	6"x12"	3"x24"	
PURE WHITE	•	•	
PRECIOUS IVORY	•	•	
SWEET BEIGE	•	•	
GENTLE PLATINUM	•	•	
ELEGANT TITANIUM	•	•	

MOSAICS

12″×12″ mosaic a ∓ 0.35″

MATT FINISH